frontrow pro digital

940TM Pendant Microphone

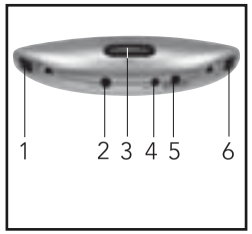

Features
1. Channel Selector
2. Aux-in
3. Mute (push to mute/ unmute)
4. Microphone jack
5. Charge jack
6. On/off switch

Installing battery

Charging

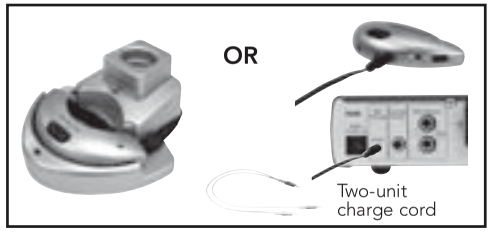

Turn off the unit and charge overnight before initial use. Afterwards charge daily.

950C indicator lights
No light: Pocket empty
Red: Charging
Blinking **Red:** Faulty or improper battery
Green: Charging complete

Turn on to test that the unit is working.



Light legend

Green: On
Blinking **Green:** Muted
Blinking **Red:** Low battery
Red: Charging via charge input jack only
No light: Off/not charging

Aux-in



Connecting Aux-in adaptor cord for other media.

Using a second microphone

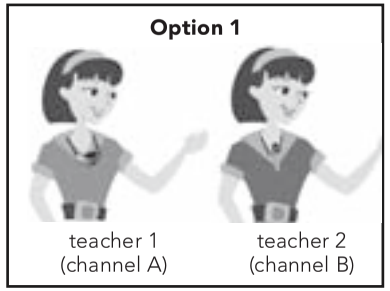

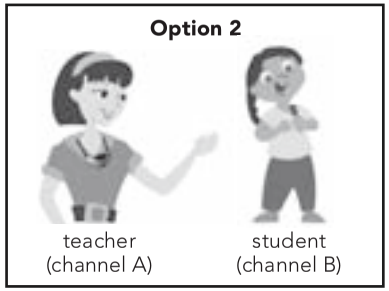

950H Pass-around Microphone and 950C Drop-in charger



Features
1. Charge pocket for 950H
2. 2-way indicator light for 950H
3. Charge pocket for 940 TM
4. 2-way indicator light for 940TM
5. Power supply input



Features
1. Emitter diodes (do not block)
2. 2-way indicator light
Green: On and transmitting
Blinking Red: Low battery
Red: Charging via 3.5 mm charge input jack only
3. On/off switch
4. Battery compartment

Installing battery

Charging

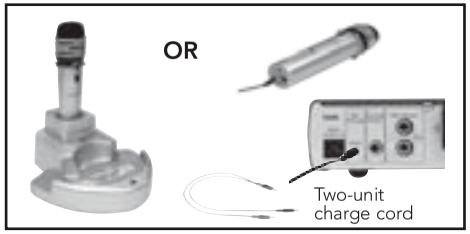

Turn off the unit and charge overnight before initial use. Afterwards charge daily.

950C indicator lights
No light: Pocket empty or improper battery
Red: Charging
Blinking **Red:** Charge error
Green: Charging complete

Turn on to test that the unit is working.



Quick guide

frontrow™ pro digital

Australia
Phonic Ear
512 Wickham Street
Fortitude Valley Qld 4051
toll-free: 1 800 PHONIC
tel: + 617 3250 0385
fax: +617 3250 0386
web: www.gofrontrow.com

Europe/ASIA
Phonic Ear A/S
Kongebakken 9
2765 Smørum
Denmmark
tel: +45 3917 7101
fax: +45 3927 7900
web: www.gofrontrow.com
www.phonicear.com

United Kingdom
PC Werth Limited
Audiology House
45 Nightingale Lane
London SW12 8SP
tel: 020 8772 2700
web: www.soundfield.info

Canada
Phonic Ear
10-7475 Kimbel Street
Mississauga, ON L5S IE7
toll-free: 800.263.8700
tel: 905.677.3231
fax: 905.677.7760
web: www.gofrontrow.com

New Zealand
Oticon New Zealand Ltd.
142 Lambton Quay
P.O. Box 9128
Te Aro. Wellington
toll-free: 800 OTICON
toll-free fax: 00800 FAX OTICON
web: www.oticon.co.nz

USA
Phonic Ear, Inc.
2080 Lakeville Highway
Petaluma, CA 94954
toll-free: 800.227.0735
tel: 707.769.1110
fax: 707.769.9624
web: www.gofrontrow.com

921-32-910-00/Rev. C 0609

Controls

940R Pro Digital Receiver

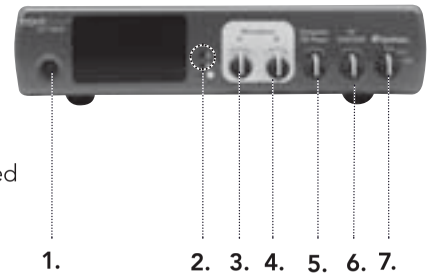

1. **Power** On/off
   Green Power on
   Yellow Stand by mode
2. **Microphone Status Light**
   Green Power on
   Red Microphone off/muted
3. **Volume** Microphone A
4. **Volume** Microphone B
5. **Volume** Computer/CD
6. **Volume** TV/VCR/DVD
7. **OptiVoice**
   Low - low background noise environment
   Med - medium background noise environment
   High - high background noise environment
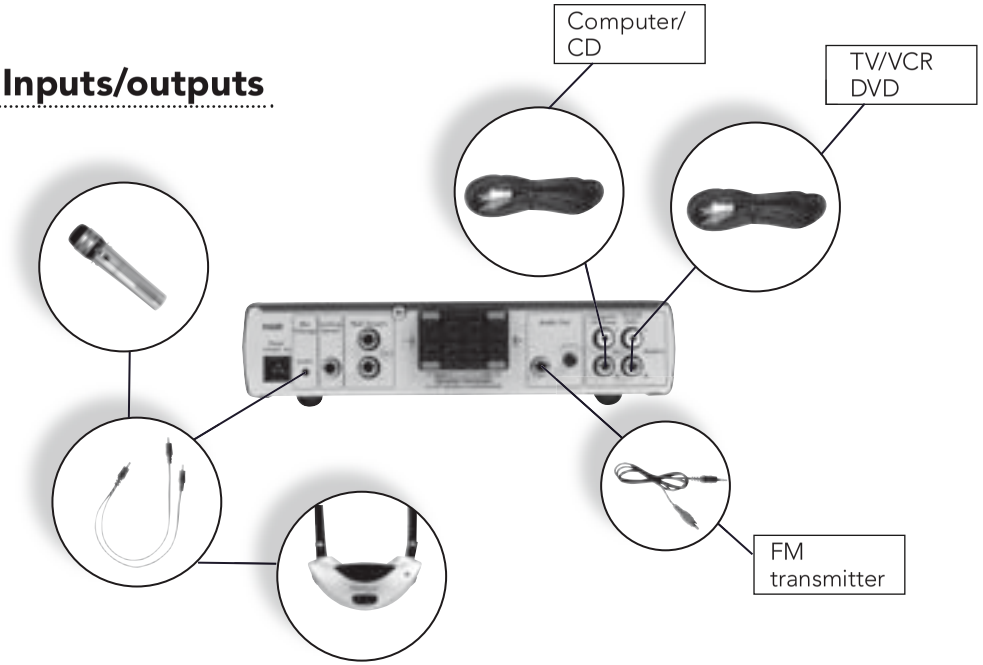
Inputs/outputs